

MONTHLY MEMBERSHIP PROGRESS REPORT

District 8 S

Results as of: 10/31/2018

GMT CA



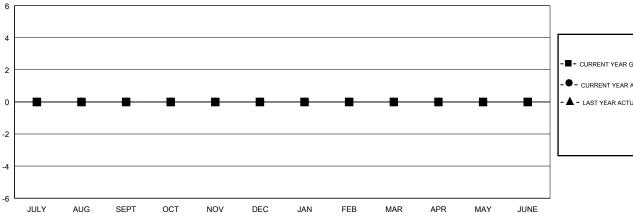
GREGORY GILLIAM


LOCATION LOUISIANA

Clubs			
RESULTS FOR 2018-2019			
QUARTER	NEW CLUB GOAL	NEW CLUBS	DROPPED CLUBS
JULY/AUG/SEPT	0	0	0
OCT/NOV/DEC	0	0	1
JAN/FEB/MAR	0	0	0
APR/MAY/JUNE	0	0	0

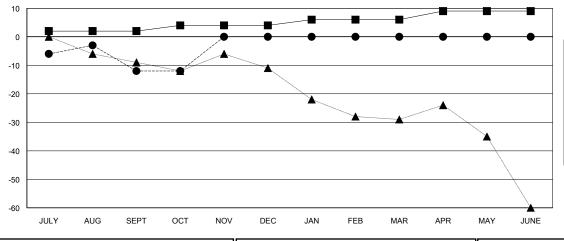
Members			
RESULTS FOR 2018-2019			
QUARTER	MEMBER GROWTH NET GOAL	MEMBER GROWTH ACTUAL	DROPPED MEMBERS ACTUAL (including transfers)
JULY/AUG/SEPT	2	28	37
OCT/NOV/DEC	2	9	9
JAN/FEB/MAR	2	0	0
APR/MAY/JUNE	3	0	0

GOALS AND ACTUAL NEW CLUBS CUMULATIVE





GOALS AND ACTUAL MEMBERS CUMULATIVE



-■- MEMBER GROWTH NET GOAL	
- ● - MEMBER GROWTH ACTUAL	
- ▲ - LAST YEAR MEMBERSHIP ACTUAL	

580 (56.64%)

DROPPED CLUBS: 1	
DROPPED MEMBERS	
DECEASED	6
CLUB CANCELLED	0
OTHER	40
TOTAL	46

13 CLUBS OF 37 ADDED 1 OR MORE	
NEW MEMBERS	

	FEMALE	444 (43.36%)
	Women Percentage F	Fiscal Year Goal: 0%
ERE FOR CUMULATIVE	TOTAL FAMILY UNIT MI	EMBERS

CLICK HERE FOR CUMULATIVE	TOTAL FAMILY UNIT MEMBERS	294
MEMBERSHIP DATA	FAMILY MEMBERS PAYING HALF DUES	156

MALE

GENDER DISTRIBUTION